## ARTICLE 5. PUBLIC ROAD ACCESS MANAGEMENT STANDARDS

9-501. The Entrance Spacing Standards for Entrance Permits for platted and unplatted property onto public roads in the unincorporated areas of Douglas County (regardless of which governmental entity maintains the public road) are hereby adopted as follows:

| Access Class   | (feet)<br>Minimum<br><u>Frontage</u> | (feet) Desirable Entrance Spacing | (feet) Corner Clearance From Intersection |
|--|--------------------------------------|-----------------------------------|---|
| Freeway:   | Subject to KDOT policy               |                                   |   |
| Principal Arterial:*   | 1320                                 | 1320                              | 820                                       |
| Minor Arterial:  | 660                                  | 660                               | 600                                       |
| Major Collector: Posted or design speed (as determined by County Engineer) |                                      |                                   |   |
| 55 mph   | 660                                  | 660                               | 600                                       |
| less than 55 mph   | 500                                  | 500                               | 450                                       |
| Minor Collector:   | 330                                  | 330                               | 250                                       |
| Local:   | 250                                  | 250                               | 200                                       |

<sup>\*</sup>Access to state and federal highways subject to KDOT policy.

Some Entrance Spacing Standards concepts are shown on Figure 9-501.

Notwithstanding the foregoing, no entrance permit other than a field permit may be issued for entrance onto a public road that is then designated a "minimum maintenance road" pursuant to K.S.A. 68-5,102, as amended. (Res. HR-06-10-7; Res. HR-07-1-1)

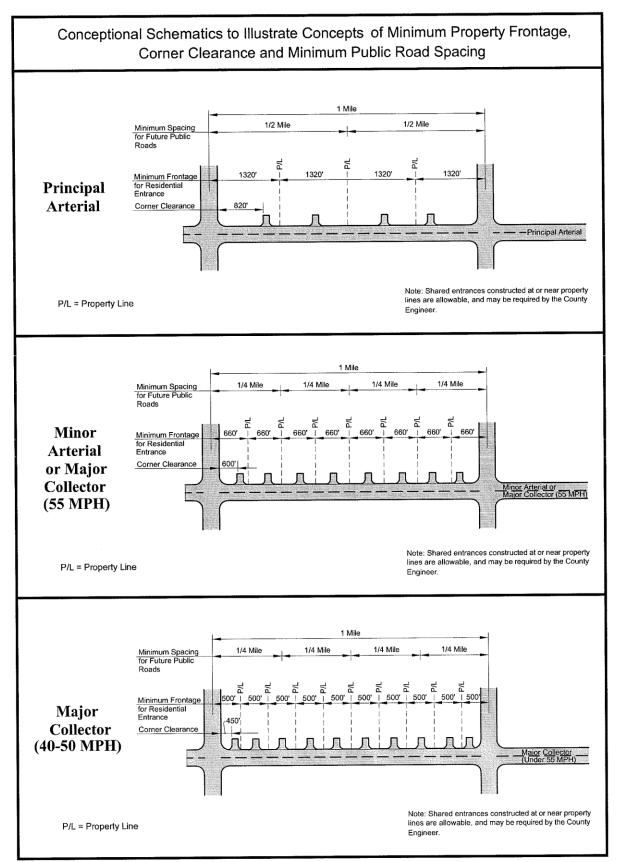


Figure 9-501

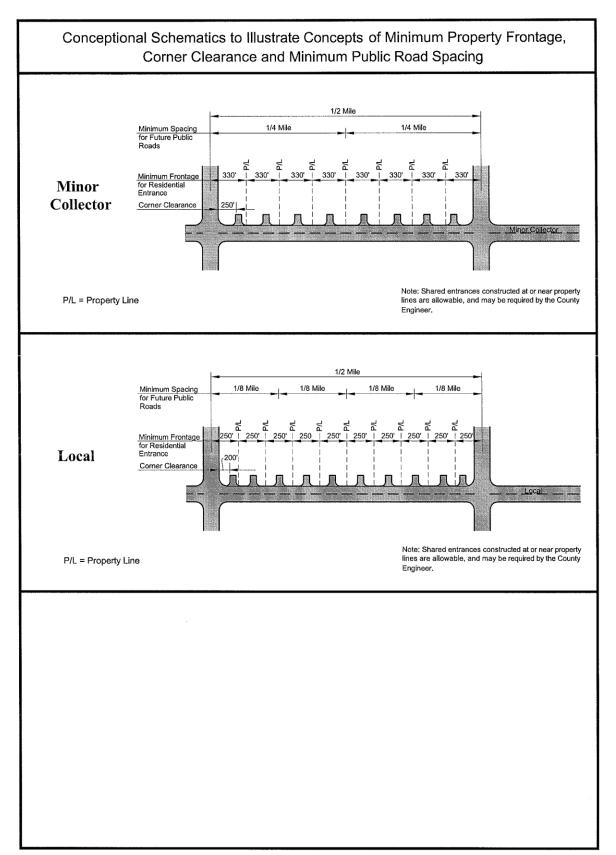


Figure 9-501

- 9-502. No property for which a deed, an affidavit of equitable interest, or plat of survey is recorded with the Office of the Douglas County Register of Deeds on or before October 25, 2006, which instrument identifies the property as a separate tract of real estate, shall be denied an entrance permit onto a public road classified as Minor Collector or Local for purposes of construction of a residential dwelling solely for the reason that the property does not have sufficient frontage along a public road if the property has not been further divided since the effective date of Section 9-501 and any of the following apply with respect to the subject property:
  - It has 250 feet of frontage along a public road right-of-way and the dwelling or mobile home gains its primary access directly to and from an existing public roadway within such public road right-ofway; or
  - b. It has 250 feet of frontage along a public road right-of-way and the dwelling or mobile home will gain its primary access directly to and from a public roadway to be constructed within such public road right-of-way if (1) engineered plans for construction or improvement of the public roadway to current county standards have been approved by the County Engineer, and (2) a sufficient bond or letter of credit, in an amount determined by the County Engineer, is provided to ensure construction or improvement of the public roadway to current County standards; or
  - c. It has access to a public road by virtue of a private road approved by the Board prior to October 30, 2006; or
  - d. Is located within a subdivision which has been platted as provided in the Subdivision Regulations for the unincorporated area of Douglas County; or
  - e. A deed or an affidavit of equitable interest for the property was recorded with the Register of Deeds on or before August 17, 1994 describing the property as a single tract under one ownership and the property would have been eligible for a residential entrance permit on the date of recordation; or
  - f. A variance of the above requirements is granted by the Board of Douglas County Commissioners, based upon a finding that all of the following conditions have been met:
    - (1) That the variance requested arises from such condition which is unique and is created by this Article and not by an action or actions of the property owner;
    - (2) That the granting of this variance will not adversely affect the rights of adjacent property owners or residents;

- (3) That the strict application of the provisions of this Article will constitute unnecessary hardships upon the property owner represented in the application;
- (4) That the variance desired will not adversely affect the public health, safety, morals, order, convenience, or general welfare; and
- (5) That granting the variance desired will not be opposed to the general spirit and intent of this Article.

The provisions of this Section shall not apply to property divided after October 30, 2006. (Res. HR-06-10-7; Res. HR-10-1-1)

- 9-503 For purposes of this Article, the following words shall have the following definitions:
  - a. Field Permit. The term "field permit" means an entrance permit which allows access to a public road only for agricultural purposes, but not for purposes of access to a residential or commercial building. No entrance permit for the construction or placement of dwellings, mobile home, or commercial building shall be issued with respect to property that gains its access to an adjacent public road by a field permit.
  - b. Frontage. The term "<u>frontage</u>" means the portion of private property touching the adjacent public road right-of-way from which the property gains its primary access, provided, however, that such private property must have a depth equal or greater than required by applicable Zoning Regulations or Subdivision Regulations.
  - c. Public Road Right-of-Way. The term "public road right-of-way" means any right of way within which a public road may be constructed, whether or not a public road actually is constructed, including state highways, county roads, township roads, and any other road that has been dedicated to and accepted for public use.
  - d. Public Road. The term "public road" means the part of the public road right-of-way that is improved and ordinarily used by the public for vehicular traffic, but does not include the shoulder, and, where a highway includes two or more separate roads, the term public road refers to any one road separately and not to all of the roads collectively.

(Res. HR-06-10-7)

9-504. The Minimum Public Road Spacing Standards for spacing between new public roads intersecting with other public roads (regardless of which governmental entity maintains the public road) for purposes of approval of subdivision plats pursuant to the Douglas County Subdivision Regulations

shall depend upon the road classification of the other public road and are hereby adopted as follows:

| Access Class   | (feet)<br>Minimum<br>Public Road<br><u>Spacing</u> |  |
|--|--|--|
| Freeway:   | Subject to KDOT policy                             |  |
| Principal Arterial:*   | 2640   |  |
| Minor Arterial:  | 1320   |  |
| Major Collector: Posted or design speed (as determined by County Engineer) |  |  |
| 55 mph<br>less than 55 mph   | 1320<br>1320                                       |  |
| Minor Collector:   | 1320   |  |
| Local:   | 660  |  |

<sup>\*</sup>Access to state and federal highways subject to KDOT policy. Some Minimum Public Road Spacing Standards concepts are shown on Figure 9-501.

(Res. HR-06-10-7)

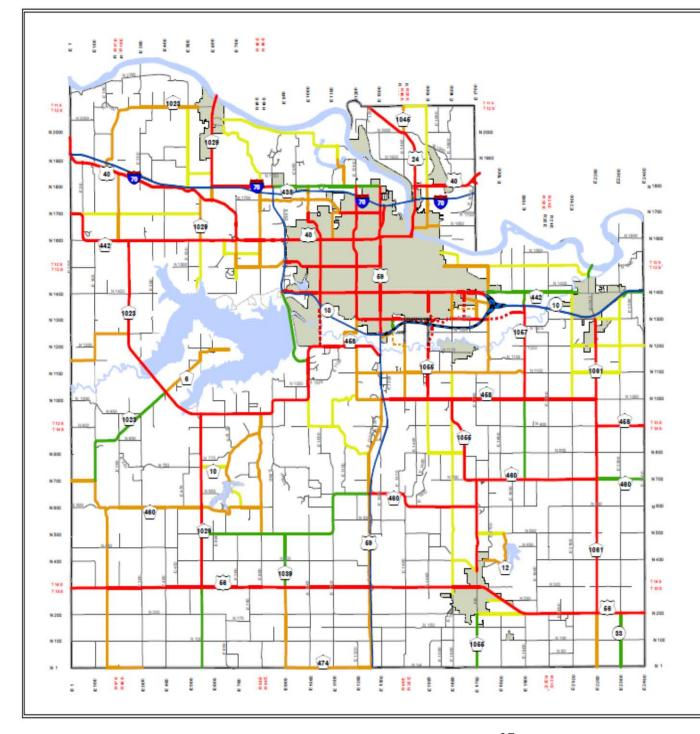
9-505.

The Minimum Frontage Spacing , Desirable Entrance Spacing and Minimum Public Road Spacing standards set forth in Section 9-501 and Section 9-504 are based upon a one-mile section being exactly 5280 feet. Thus, distances of 2640, 1320 feet, 660 feet and 330 feet are intended to require 1/2 mile, 1/4 mile, 1/8 mile, and 1/16 mile nominal distances, respectively. If any particular one-mile section is shorter than 5280 feet, the distances set forth in Section 9-501 and Section 9-504 shall vary proportionately. For instance, if a section has a length of 5275 feet, the minimum frontage along a Principal Arterial abutting that section is 1318.75 feet (1320 x 5275/5280), thus allowing as many as four entrances along that section. (Res. HR-06-10-7)

9-506

The road classifications shown on **Exhibit 9-**506, Road Classifications is adopted as the Road Classification Map for the Access Management Standards. (Res. HR 13-2-1)





## Exhibit 9-506

## **Road Classifications**

- Freeway

Future Freeway

Principal Arterial

Future Principal Arterial

Major Collector

----- Future Major Collector

Minor Arterial

Future Minor Arterial

Minor Collector

\*\*\*\*\*\* Future local/rural

Roads eradicated after completion of SLT

Park Road\*

City Road\*

- Local Road

 Shown for informational purposes, not part of road classification.



MAP DISCLAIMER: All data, information, and maps are provided "as is" without warranty or any regressentation of accuracy, timeliness of completeness. The burden for determining accuracy, completeness, insuliness, mechanishility and fitness for or the appropriateness for use rests solely on the requester. Douglas County makes no warranties, express or implied, as to the use of the information obtained here. There are no implied warranties of merchanishility or fitness for a particular purpose.

9-507. Recognizing that configuration of existing land parcels, topography, sight distances, and other engineering considerations may make it impractical or undesirable to strictly comply with the desirable entrance spacing standards and corner clearance standards set forth in Section 9-501, and further recognizing the strict compliance with the minimum frontage, desirable entrance spacing, and corner clearance standards, may impair a property owner's right to access abutting public roads, the County Engineer is hereby authorized to grant exceptions to the standards set forth in Section 9-501 as follows: (i) if sound engineering design practices for a particular tract dictate different spacing of entrances, the County Engineer may grant exceptions to the desirable entrance spacing standards and the corner clearance standards; and (ii) if provisions of state common law requires access to property abutting public roads, the County Engineer may grant exceptions to the minimum frontage standards. Entrance permits issued pursuant to clause (ii) shall be issued only to comply with state law requiring access to property abutting public roads and shall be limited to a field permit.

In addition, the County Engineer is authorized to grant exceptions to strict compliance with the standards set forth in Section 9-501 upon the division of a tract of property, on which a residential building existed on December 31, 2006, if the property owner or owners entered into an agreement with the County Engineer, to be recorded with the Office of the Douglas County Register of Deeds, limiting the location, number, and type of current and future entrance permits to be granted each resulting division, as the County Engineer determines necessary or advisable to substantially comply with the purpose and intent of these Access Management Regulations; provided, however, that the total number of permissible entrance permits onto the public road for access to a residential or commercial building shall not be increased as a result of any such agreement.

The decision of the County Engineer pursuant to this Section may be appealed to the designee of the Board of County Commissioners and to the Board of County Commissioners in accordance with Section 9-512. (Res. HR-08-4-1)

- 9-508 No building permit shall be issued for construction on a tract of land that gains its primary access from (i) a public road, unless a lawful entrance permit has first been issued, provided, however, that no building permit for a residential, commercial, or industrial use shall be issued if the entrance permit is a field permit; or (ii) a private road, unless approved by the Board. (Res. HR-06-10-7)
- 9-509. Entrance Permits onto township-maintained roads classified as Minor Collector or higher classification shall be issued according to the following process:

- a. Each respective Township shall administer and issue entrance permits onto roads that it maintains.
- b. The County Engineer or designee shall provide the following information on the township entrance permit:
  - (1) Certification that proposed entrance installation meets the requirements of this Article.
  - (2) Required or optimal entrance location, if any.
  - (3) Approved entrance type (single, shared, residential, field, commercial, etc.)
- c. No building permit shall be issued for a tract of land that gains its primary access from a township-maintained road classified as Minor Collector or higher unless the entrance permit includes approval of the County Engineer or designee. (Res. HR-06-10-7)
- 9-510. Entrance Permits onto township-maintained roads classified as Local shall be issued by the appropriate Township, and do not require approval of the County Engineer or designee.

  (Res. HR-06-10-7)
- 9-511. If the County Engineer, in the County Engineer's professional opinion, determines that a proposed entrance may result in an unreasonable safety risk to the traveling public or property owner due to configuration of land parcels, topography, sight distances, traffic characteristics or other engineering considerations, and if no feasible means of mitigation or alternative entrance location exists along the property frontage, the County Engineer is authorized to deny an entrance permit for purposes of construction of a residential dwelling, even if the frontage along the public road satisfies the standards set forth in Section 9-501 or is exempt from those standards based upon Section 9-502. (Res. HR-06-10-7)
- 9-512 If any owner of a tract of property is denied an entrance permit onto a public road for purposes of construction of a residential dwelling pursuant to the provisions of Section 9-502 *solely* for the reason that the property does not have sufficient frontage along a public road, and that the property is located on a public road classified as anything other than a Local or Minor Collector road (in other words, the property satisfies one of the criteria in 9-502 but is not located on a Local or Minor Collector road), the owner may file an application with the Douglas County Department of Public Works for a variance to the strict application of this Article. Such request shall provide justification for the requested variance and shall be heard by the designee of the Board of County Commissioners within a reasonable time after the filing of the application. In addition to other relevant issues, the person hearing the owner's application may consider and require alternatives to the requested entrance permit so as to reduce

the number of entrances onto the public road, including but not limited to requiring shared entrances, frontage roads, obtaining an entrance from a different road, or combining adjacent tracts of property under the same ownership or control into one tract. In reaching a decision on the owner's application, the designee of the Board of County Commissioners shall consider the economic impact of the denial of an entrance permit or the requirement of an alternative entrance, the extent to which the denial or alternative requirement interferes with the owner's reasonable investment-backed expectations, and the adverse impacts of the proposed access to the safety of the public road. The designee's decision shall be in writing and shall be promptly conveyed to the owner. Any owner adversely affected by the decision of the designee of the Board of County Commissioners may appeal the decision to the Board of County Commissioners by written notice filed with the Board within 30 days of the written decision of the designee, specifically stating the basis for the appeal and the requested relief. The Board of County Commissioners may affirm, reverse, or affirm in part and reverse in part the decision of the designee, or may remand the application back to the designee for further consideration in accordance with instructions provided by the Board. (Res. HR-06-10-7; Res. HR-10-1-1)

9-513. If any provision or condition of this Article shall be held to be invalid or unenforceable, the validity or enforceability of the remaining provisions and conditions will not be affected thereby. (Res. HR-06-10-7)

## ARTICLE 6. PERMITS FOR OVERSIZE OR OVERWEIGHT VEHICLES

9-601. DEFINITIONS. For purposes of this Article, the following terms have the following definitions:

"Applicant" means a Person who applies for a Permit.

"Application" means an application for a Permit, including an application pursuant to K.S.A. 8-1911, and amendments thereto, and K.S.A. 17-1915, and amendments thereto.

"Board" means the Board of Douglas County Commissioners.

"County Road" means any public road in the unincorporated areas of Douglas County, Kansas under the Board's jurisdiction, including Township-maintained roads but excluding any highway under the jurisdiction of the Secretary of the Kansas Department of Transportation.

"Director" means the Director of the Douglas County Department of Public Works or designee.

"Permit" means a permit issued pursuant to this Article to operate or move